

POINSETT COUNTY, ARKANSAS

- Poinsett County, Arkansas

FARMLAND COLLECTION

The Craft-Miles Combo is a highly productive row crop farm in the heart of rice country. The Miles tract is precision leveled with two new wells and good water. Crop rotation options of corn, soybean and rice. The Craft tract is a combination of precision leveled and line leveled fields with two large wells and good water. It also presents corn, soybean and rice rotation options. Both tracts have successful tenants and are highly productive soils.

TOTAL ACREAGE: +/- 573

FARMABLE ACREAGE: +/- 549

ASKING PRICE: \$4,600,000

OIL, GAS & MINERAL: All rights owned will transfer

• TRACT 1: THE CRAFT FARM

- LOCATION: WEINER, AR - Leveled

- TOTAL ACRES: 379 - 2 Turbine wells

- FARMABLE ACRES: 365

• TRACT 2: THE MILES FARM

- LOCATION: WALDENBURG, AR - Leveled

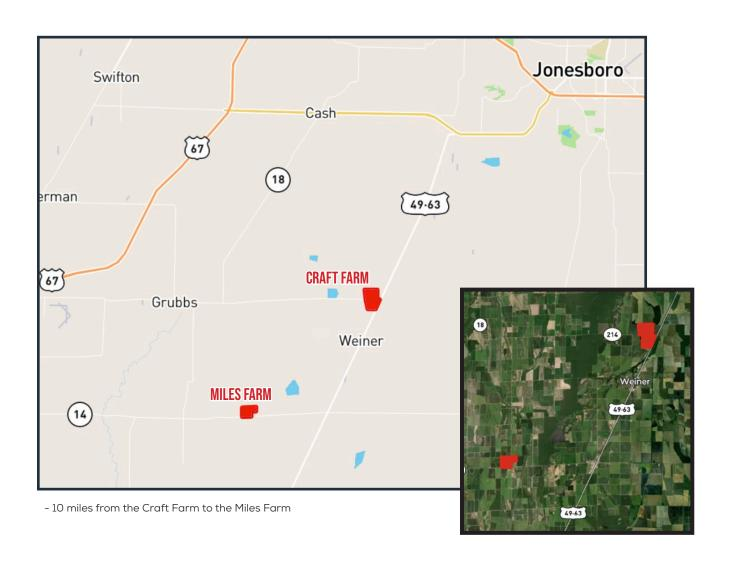
- TOTAL ACRES: 194 - 2 Turbine wells

- FARMABLE ACRES: 184

CONSULTING | REALTY | DEVELOPMENT

- Poinsett County, Arkansas -


REGIONAL & AERIAL MAPS



CONSULTING | REALTY | DEVELOPMENT

- Poinsett County, Arkansas -

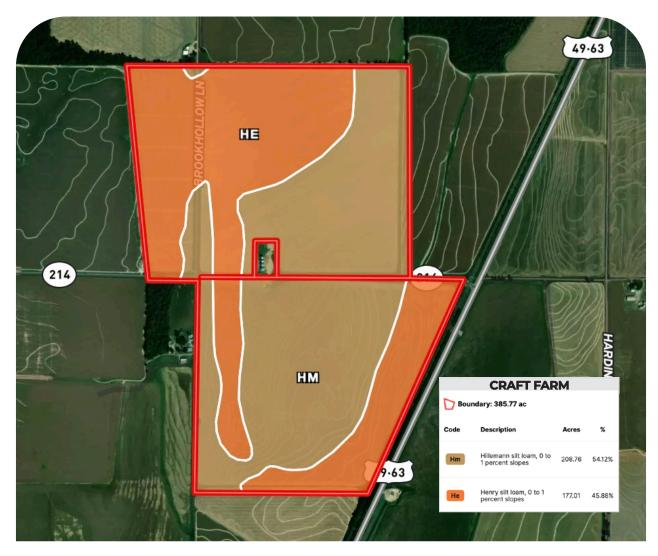
TRACT 1: THE CRAFT FARM



- Poinsett County, Arkansas -

SOIL MAP


TRACT 1: CRAFT FARM



CONSULTING | REALTY | DEVELOPMENT

- Poinsett County, Arkansas -

TRACT 2: THE MILES FARM



- Poinsett County, Arkansas -

SOIL MAP

TRACT 2: MILES FARM



CONSULTING | REALTY | DEVELOPMENT

CONSULTING | REALTY | DEVELOPMENT

TILLER LAND

COMPANY

Thanks for your interest in the

THE CRAFT-MILES COMBO

For questions or a property tour, please contact:

BRIAN MACK LAND AGENT

870.919.5945 | Brian@Tillerland.com

KELLY PHIPPSPRINCIPAL BROKER

870.351.2097 KELLY@TILLERLAND.COM BRIAN MACK

LAND AGENT 870.919.5945 BRIAN@TILLERLAND.COM JACK CHILDERS

LAND AGENT 870.243.1959 JACK@TILLERLAND.COM **TANER WOLVERTON**

LAND AGENT

870.761.4700 TANER@TILLERLAND.COM

TILLER LAND COMPANY

2713 PAULA DRIVE SUITE B | JONESBORO, AR 72404 | 870-336-2654